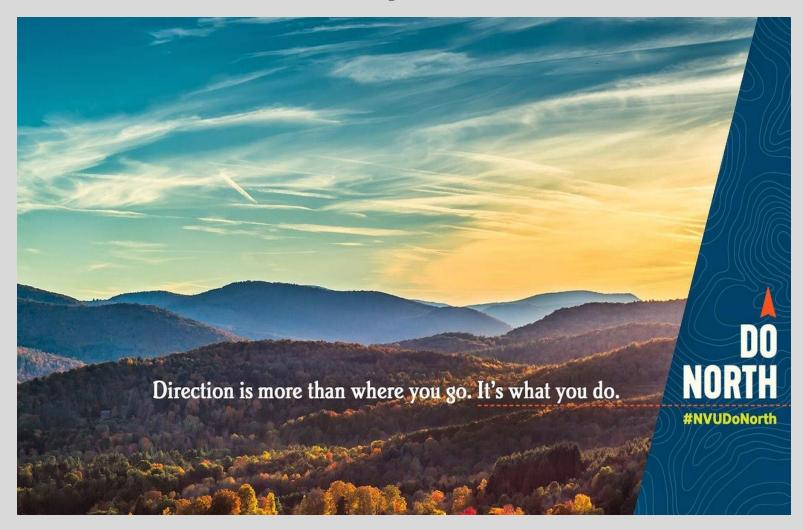
WE ARE NVU DINING What To Expect Fall 2020



For your health + safety-Covid-19

front of the house | eating areas

Limit Capacity

- Control the number of customers/guests who enter to avoid overcrowding as per state, local and client requirements. Follow general guidance to limit capacity.
- Communicate this via signage on the Walls, Floors, and each Format.

Configure Seating

- Configure dining room seating to reduce capacity and configure clear directional paths.
- Current Dining Capacities: Johnson Campus-117people seated indoors, Lyndon Campus 100 people seated indoors

Manage Traffic Flow

- Develop a one-way system for customer entrance and exit using social distance spacing.
- Use signage, floor markings and stanchions to facilitate traffic flow and reinforce social distancing, particularly in the most crowded areas, such as serving counters and cash registers.





SIGNAGE+COMMUNICATION



Floor & Wall graphics

Directional arrows



Face mask requirement











resident dining

As YOU move through the dining room, they will see and experience:

- Floor decals and consistent signage to reinforce traffic patterns and social distancing
- A travel pattern that allows them to efficiently move from the Welcome
 Station to their selected stations
- Stations, attended by uniformed staff, who are wearing and using appropriate PPE
- Staff frequently sanitizing serving stations to ensure safety and instill confidence
- Efficient station designs for each menu module to ensure quality selection and service and optimal sanitation standards

resident dining

Guests may expect:

- Adjustments in seating availability, due to local government regulations, and set capacity of the space
- No personal refillable containers to be utilized in the dining room, to ensure safety for our staff and guests
- Reusable dishware and utensils, if available, to be stored behind the service area and distributed by the attendant in a sanitary fashion
- Visible constant sanitation and cleaning by uniformed staff
- Food that is Served or grab n Go

NVU dining Hall menus

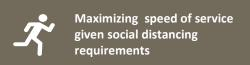
engineered for a world in a time of great change and new guest expectations

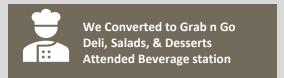
What is in the dining hall at NVU?

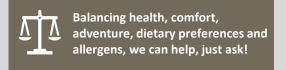












Retail Outlets: NVU Lyndon Campus - Hornet's Nest café and Late Night

NVU Johnson Campus - Common Grounds Café and Retail late Night in Stearns







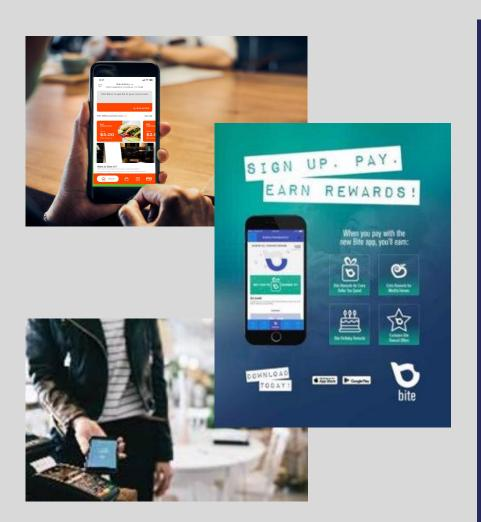








digital solutions for all dining locations



WHAT IT CAN DO YOUR YOU:

- Bite+ App On Your mobile Device
- See the Campus Daily Menu and Hours of operation
- Tap and Go Touchless Payment
- E-Commerce (purchase a commuter meal plan)
- Seamless Connectivity to Meal Plan
- Purchase from your Mobile Device, We text you when its ready to pickup
- Safe, Secure and Effective
- No Waiting in Lines!



The Plan

SEE YOU SOON

For More Info please Visit:

NVU-Lyndon Campus

https://nvulyndondining.sodexomyway.com/

NVU-Johnson Campus

<u> https://nvujohnson.sodexomyway.com/</u>

